

# ANNUAL REPORT 2019





#### MESSAGE FROM THE CHIEF EXECUTIVE OFFICER



I am delighted to present the Annual Report of BBSCL for the year 2019.

With the mandate to inform, educate and entertain, BBSCL continued to provide LIVE Broadcast of important national events such as the Birth Anniversary celebrations of His Majesty the Druk Gyalpo, Parliamentary Sessions, National Day Celebrations and many more. BBSCL ensured the nationwide coverage of the 112<sup>th</sup> National Day Celebrations. The 112<sup>th</sup> National Day Celebration was broadcast LIVE from Changlimihang, Thimphu. Political discussions, several educational and entertainment programmes were also broadcast to keep the viewers informed and engaged.

On the other hand, 2019 has been a remarkable year with the state visit of His Excellency Prime Minister Narendra Modi of India and the visit of their Imperial prince and princess of Japan. The visit of Prime Minister Narendra Modi was broadcast live in BBS. Moreover, BBSCL has successfully hosted the  $45^{th}$  AIBD General Conference and Associated Meetings from  $22^{nd} - 25^{th}$  August, 2019 in Bhutan.

The News and Current Affairs Department on its path carried the responsibilities in covering and broadcasting news and current affairs programmes such as local and national issues, documentaries and panel discussions.

Whereas on the technical front, the installation of the earth station in BBS premises for the uplinking of BBS TV and Radio to the South Asia Satellite (GSAT-9), has made the BBS TV and radio available in Ku-band, whereby the viewers can easily get access with the DTH antenna and Free To Air Receiver (FTA).

The BBSCL will continue to remain committed in providing quality News and Programmes.

TASHI DELE

(Tshering Wangchuk) CHIEF EXECUTIVE OFFICER



# **BOARD OF DIRECTORS**



Mr. Tashi Penjore, Director, Department of Law and Order, Ministry of Home and Cultural Affairs: Board Director



Mr. Karma Galleg, Specialist, Royal Monetary Authority: Board Director



Mr. Kesang Wangdi Cabinet Secretary. Chairperson



Mr. Namgyel Wamgchuk Chief Budget Officer, Ministry of Finance: Board Director



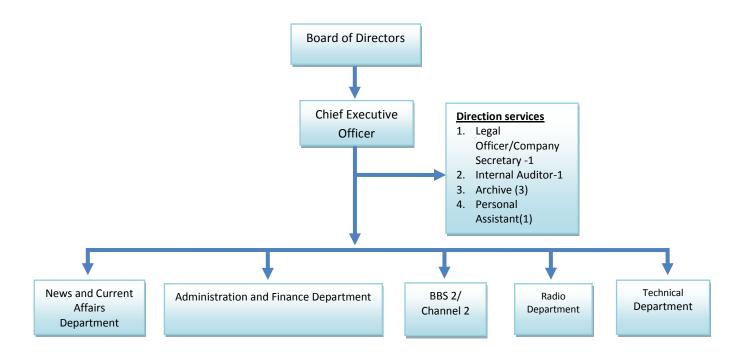
Ms. Rinchen Dema Officiating Chief PPD, Ministry of Foreign Affairs: Board Director



Mr. Tshering Wangchuk Member Secretary, Bhutan Broadcasting Service Corporation Limited



# **ORGANIZATION CHART**







# TABLE OF CONTENT

# Contents

<u>1.</u>	Profile	1-2
<u>2.</u>	Radio Department	
	News and Current Affairs Department	
	BBS Channel 2	
<u>5.</u>	Technical Department	
<u>6.</u>	Adiministration and Finance Department	
<u>7.</u>	Corporate Governance Report	
<u>8</u> .	Financial Statement.	



# PROFILE 💎

Bhutan Broadcasting Service (BBS) was launched on 11<sup>th</sup> November 1973, as Radio NYAB by a group of young volunteers belonging to the National Youth Association of 1979, Bhutan. In Radio NYAB was merged with the Information Department under the Ministry of information and Communications. BBS was then delinked from the Ministry as a public service vides Royal Kasho in 1992.



BBS satellite service was launched on 20<sup>th</sup> February 2006 and in 2007 BBS has installed 100KW shortwave transmitter at Sangaygang which gave better coverage within Bhutan as well as to other countries. BBS Television service was launched on 2<sup>nd</sup> June 1999, coinciding with the Silver Jubilee celebration of the reign of His Majesty the 4<sup>th</sup> King.

The construction of the new TV center in 2008 gave new face to BBS Television whereby it was upgraded to the file based automation system. The construction of the building and the equipment was funded by the Government of India (GOI). The setting up of the MCR, linking of E1 from five bureau offices and setting up of DSNG van was done through ODA project with assistance from JICA. In 2012, BBS started the second TV channel for educational and entertainment purpose. On the other hand the BBS Channel I broadcast daily news and current affairs programmes. In the same year, radio channel II was also launched which was dedicated to the transmission of news and programmes in the national language with the aim of promoting the National language, Dzongkha. Whereas the Radio Channel I broadcast news and programming in three different languages.Since then BBS has progressed both in terms of coverage and time management. BBS also provides LIVE telecast of important events including National Parliament sessions, local religious festivals and election proceedings.

Today BBS covers almost all the urban and nearby rural areas through cable TV operators. BBS has come a long way in its technical and operational developments since then. The BBS signals were transmitted via satellite in 2006 which made it possible for BBS to strengthen its terrestrial transmission. Bhutan being a mountainous country with rugged terrains, coverage using terrestrial network was a big challenge.

With the inauguration of the South Asia satellite earth station in Thimphu, BBS covers 100% of the country and almost 47 countries through terrestrial transmission with DTH (Direct to Home) services.

Besides Radio and Television services, news and programmes are also available in the BBS website <u>http://www.bbs.bt</u>. BBS Radio services are available in FM, SW and satellite services. Further BBS TV signal can be received in Asia Pacific and southern Europe through GSAT and Asia SAT.

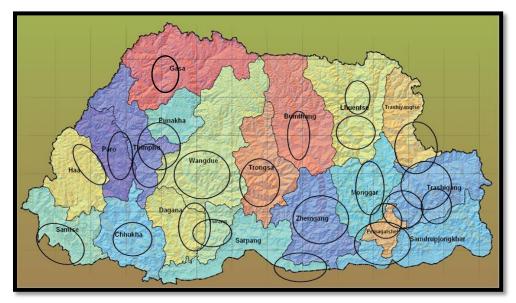




Currently BBS has 30 FM stations which cover about 80% of the country. For nationwide coverage of news and programmes, BBS has 14 Bureaus offices in 14 Dzongkhags including a regional bureau in Kanglung and Trashigang.

However, BBS does not have offices in following six Dzongkhags namely Haa, Dagana, Punakha, Gasa, Tashiyangtse and Lhuentse. These Dzongkhags are either covered by the nearest reporter or from the Head quarter.

As of now BBS has 339 staff in total including 315 as a regular staff and 24 staff on contract whereby 11 staff contract employees are with the Administration and Finance Department as sweepers, gardeners, security personnel and drivers. Rest of the contract employees were recruited as a replacement for the employees who are on EOL.



(FM Radio and TV coverage map of Bhutan)







# Background

The BBS radio was started on November 11, 1973, coinciding with the birth anniversary of His Majesty the Fourth King. It was started by a group of young university graduates who were keen in making a meaningful use of their spare time. They borrowed a 10 kilowatt civil wireless transmitter and started broadcasting for half an hour every Sunday.

The BBS radio has come a long way since then. It has now two channels, both round the clock. One channel broadcasts exclusively in the national language Dzongkha while the other is available in three languages; English, Lhotshamkha and Tshangla.

## Listenership

The BBS radio serves the information needs of the people living in rural areas. The listenership comprises, by and large, of illiterate subsistence farmers, eking out a living, toiling on the farm in remote scattered villages. For them, the BBS radio is the only source of credible news and information.

#### The year that was:

#### Programming

The BBS radio functions to a large extent as a public service broadcaster with the mandate to inform, educate, and entertain the Bhutanese public.

With a staff of 45 producers, anchors and news presenters, the BBS radio has produced over 3,600 educational programmes in 2019. The issues ranged from agriculture and farming, environment, education, health, politics, judiciary, youth and children related matters, women's empowerment, business and entrepreneurship, culture, religion and social issues. Each producer produces on average two radio programmes every week.



(Radio Producer on National game, Archery).

## Entertainment

Entertainment is an important aspect of radio broadcasting as it is elsewhere in other countries. Through the entertainment programmes, the BBS radio strives to promote our cultural heritage and our oral history. In the entertainment section, the BBS radio has provided folk stories for our children and *tshangmo* and *lozey* competitions for our rural youth. This platform gave an opportunity to the village youth to sing live on the radio, both traditional and modern Bhutanese songs, attempting to keep alive our age old tradition and heritage.





#### **Other programmes**

The BBS radio broadcast the parliamentary sessions in its entirety. The discussions in the National Assembly were broadcast live. The discussions and deliberations in the National Council were recorded verbatim and broadcast in the afternoon the very same day. In addition, BBS radio producers and anchors invited guests mainly parliamentarians to discuss and dissect



(Discussion on the 4<sup>th</sup> Pay Revision with the Member of Parliament).

issues of national importance emanating from the two houses of the parliament. This has helped keep the Bhutanese public well informed on political matters. It has also helped the general public shape major policy decisions.

The BBS radio has also broadcast live of all the major national events including the National Day celebrations and birthday celebrations of His Majesty the King. This has enabled the people in the remote areas to come and celebrate together as one nation, strengthening our bonds of oneness and solidarity among our people.

# **Future Plan**

The BBS radio plans to review all the programmes, looking at the relevancy, changing lifestyle of our people and the evolving taste of our listenership. The focus will be on quality improvement. Some of the programmes would be shelved by our producers and anchors shifting their focus more on youth and current affairs programming.



Along with the coverage and broadcast of News and Current Affairs programmes, NCAD has worked closely with Dzongkhags and Gewogs to discuss on the local and national issues during News hour and Current Affairs (discussion) programmes. The Current Affairs Division under the News and Current Affairs Department (NCAD) has produced 328 programmes, including features, documentaries and mostly panel discussions in 2019. However this does not include the day long LIVE coverage of the visit of H.E Narendra Modi, the Prime Minister of India and other LIVE coverage of national importance.

The Current Affairs programmes could not cover all the 20 dzongkhags as planned due to shortage of budget which entails travel and daily expenses. However, it was managed to cover Trongsa and Bumthang Dzongkahgs filling in the newly introduced 'IN FOCUS' programme. The 'In Focus' programme highlights the issues and challenges confronted by the Dzongkhags and Gewogs. The programme has covered Annual Performance Agreement of these two





Dzongkhags and it has also reviewed their previous Five Year Plan programs and their priorities for the ongoing 12<sup>th</sup> FYP. Further the Current Affairs programmes have focused on covering waste management issues in each Dzongkhags and Thromdes.

The news room has presented special reports about individuals and organisations that may have contributed significantly to the society. This was a conscious effort made in order to encourage social services and volunteerism in the country. In total 3,515 news stories including LIVE reports were broadcasted which was aired on both Television and Radio in 2019. Apart from that the State visit by the Indian Prime Minister Narendra Modi and signing of 12 MOUs in August 2019 were all covered in details.



(State Visit of H.E Narendra Modi)



(The sign language interpretation for weekly wrap up of news bulletin (BTW)).

On a constant effort to improve the backdrop in the news studio, the management was supportive in purchasing the new electronic backdrop. The new backdrop was established with the purchase of a new (LED) video wall in the news studio. It has enhanced the presentation of News and Current Affairs programmes and has also made it possible to include sign language for the deaf viewers during the weekly BTW programme. The sign language interpretation for weekly wrap up of news bulletin (BTW) for the deaf was started on 20<sup>th</sup> September 2019 for the benefit of deaf Institutes and other such viewers in nationwide.

# BBS TV CHANNEL II 🧃

## **Highlights of BBS Channel II**

BBS 2 has broadcast live on the state visit of the Indian Prime Minister Narendra Modi on 17<sup>th</sup> August 2019. It was his second State visit after his first visit in 2014.



(H.E Prime Minister Lotay Tshering with H.E the Prime Minister of India)







The inauguration of the 720 MW Mangdechhu Hydroelectric project, South Asia Satellite, and RuPay Card was also broadcast live from Simtokha Dzong coinciding with the visit of Shri Narendra Modi.

(The inauguration of RuPay Card)

Number of programmes produced in the year 2019:

- > 279 English in-house programmes were produced in 2019;
- > 379 Dzongkha in-house programmes were produced in 2019.

A total of 658 programmes were produced in the year 2019.

New contents launched in 2019.

# DZONGKHA

- *KHAKOE LAABJA*: Focusing on counseling for women, children and youth;
- SOEJA LAYRIM: Talk show with prominent personalities/role models;
- TSETHONG THA DAZIN: A closer look at orphans and differently abled people;
- MOENLAM CHHENMO: Documentaries on Gasa, Lhuentse, Tashiyangtse and Thimphu;
- CHA ZHUGAY SERIES: Short films on inculcating a sense of being a proud Bhutanese;
- *DUNGTSHO BBS*: As awareness on the importance of health, the *Drungtsho BBS* series was revived and it is aired LIVE every Wednesday from 7 pm to 8pm whereby, people were given opportunities to talk individually with the specialist doctors.



# **ENGLISH**

- *HER STORY*: A show focusing on successful women was also launched in 2019. 'Her
   Story' takes a look at the journey of these inspirational Bhutanese
   women every week. The main aim of this show is to tell young girls that if they have the will they can do anything and make a difference.
- LET'S GO: Travelogue on trails to Religious sites/monasteries to revive and encourage our younger generation to know more about our culture and history.





- ✤ EAT HEALTY, PLAY HARD: Encouraging children and parents on the importance of a healthy diet to deter lifestyle diseases in the long run.
- *Enduro trails*: Explores potential Enduro trails across Bhutan.
- Mountain Echoes: It is an annual event which BBS2 covers so that the Bhutanese artists, writers, scholars, etc., gets a glimpse into the insights of renowned personalities from around the globe.
- Floral expedition: It is a programme which keeps in line with His Majesty's vision of clean and beautiful surroundings.
- ✤ International Day It highlights on Breast Feeding week, violence against women, traffic rules and regulation, drug and alcohol addiction, etc.

## Special coverage in 2019

- His Majesty's Birth Anniversary Celebration was broadcast LIVE on 21<sup>st</sup> February, 2019;
- 5<sup>th</sup> India-Bhutan Friendship Tennis tournament was broadcast LIVE on 7<sup>th</sup> July, 2019;
- LIVE coverage of the visit of Indian Prime Minister from Paro on 17<sup>th</sup> August 2019;
- LIVE broadcast of National Assembly Summer Session;
- LIVE Broadcast of the Launch of Mangdechhu Project and the launch of SAARC Satellite on 17<sup>th</sup> August 2019;
- LIVE Broadcast of SAG men's football final on 10<sup>th</sup> December 2019;
- LIVE Broadcast of Paro and Thimphu Tshechu;
- LIVE broadcast of National volleyball, Basket ball, football, tennis, and cricket tournaments ;
- Live broadcast of National Film Awards;
- Event coverage of Calibrating Snow man run.



(National Assembly Session)





# **REALITY SHOWS-2019**

(Druk Super Star-season 8)



(Druk Gi Drinchen Phamai Sungkey-Season 5)





(Voice of Bhutan-Season 2)



(Druk Gi Kalapingka-season 4)

# MARKETING & SALES DIVISION

AIM – To generate revenues through sale of airtime/long term contracts, reality shows, event coverage, editing, panel discussions, animation, music videos, sale of footage and programmes, felicitation, sponsorships, program/ads, spot/jingles production for both Radio and TV.

- a. The total revenue generated in 2019 Nu. 44,786,752.60 Million
- b. CSR Nu. 704,350.00
- c. BBS Announcements 1,358,225.00

# CHALLENGES AND CONSTRAINTS

- Repetition of programmes, films and serials;
- Revenue Loss due to not airing Royal Felicitations Nu.12,000,000.00;



- Private clients opt for social media platforms and government agencies now use e-portal for advertising;
- With the increasing number of private audio visual production houses (112 as of 2012) as per Bhutan Information and Impact Study 2013, they have the liberty to negotiate the rates as well as have sufficient time and produces quality programs and advertisements;
- CSR Nu. 704,350.00
- Lack of HRD trainings, and insufficient equipments including outdoor lights and sound systems.

# WAY FORWARD

- To continue in improving the quality of programmes;
- Content to stay relevant with the changing times;
- Be able to produce 50% of content for children, youth and parents by 2022;
- With the pressure to generate revenue, MSD is focusing on Coverage of events, seminars, workshops, conventions, corporate events and exhibitions;
- MSD will also explore live streaming of seminars, workshops, convention, corporate events, exhibitions and happening events.



# 1. Project on HD up-gradation to JICA, Japan worth of USD 3.34 million.

In consultation with other departments, engineering department has worked out on the HD upgradation of TV and radio studios, and productions facilities. The overall cost estimation of the project were approximately found around USD 11.53 million including that of strengthening the professional and operational capacity of BBSC Radio. The project was submitted to the Gross National Happiness Commission (GNHC) which was however turned down due to huge cost. GNHC has directed BBS to prepare a project with the priority basis and accordingly BBS has submitted the HD up-gradation of the TV studios only with the estimated cost of USD 3.338 Million. Looking into the urgency need of the BBS, GNHC has made the necessary submission to JICA which was hopefully accepted and was submitted to the Government of Japan for further approval.

# 2. Installation of 40KVA UPS with battery.

The former 40KVA UPS (Uninterrupted Power Supply) which was installed during the construction of the TV building in 2007 was found inoperative due to which the difficulties were faced in supply of UPS power to the required equipments. With the installation of new 40KVA UPS, the power was supplied to all the major equipments resulting in the reduction of the equipment breakdowns.









(40KVA UPS with battery)

# 3. BBS TV/Radio on South Asia Satellite (Ku-band).

Indian Prime Minister Narendra Modi has inaugurated the earth station built in BBS premise for the uplinking of BBS TV and Radio to the South Asia Satellite (GSAT-9) on 17<sup>th</sup> August, 2019. With its installation, BBS TV and radio is now available in Ku-band whereby the viewers can easily get access with the DTH antenna and Free To Air Receiver (FTA).

# The technical details are as follows:

- 1. Satellite: Gsat-9 (South Asia Satellite)
- 2. Satellite location: 97.3 Degree east
- 3. Downlink frequency: 11232Mhz
- 4. Symbol rate: 4.444Msps
- 5. Minimum disc size required: Equivalent to DTH disc size
- 6. Service type: Free to Air(FTA)
- 7. Decoder: Free to air decoder (Commercial receiver)



(Foot print of South Asia satellite (GSAT-9))

# 4. P2 LED video wall for news room.

As per the management's directive, Technical department has figured out on the specification of the video wall, its installation, testing and its commissioning which can now be seen in the news backdrop. However while configuring the LED screen, the entire screen could not be installed as per the measurement. The remaining LED screen was therefore utilized for the reality shows.


During the Indian Prime Minister Narendra Modi's visit to Bhutan on 17<sup>th</sup> and 18<sup>th</sup> August 2019, the extra LED screens was used as the display in the National Assembly's courtyard. It was discussed that the extra screen will be utilized in the reality production studio after procuring the LED video wall controller.







(News studio LED video wall)



(LED video wall set up for Indian PM Visit)

# 5. 112<sup>th</sup> National day celebration

BBS has broadcast a live coverage of 112<sup>th</sup> National day celebration from Changlimethang on 17<sup>th</sup> December, 2019. Both TV and radio booth were set up at Changlimithang for the live coverage. The microwave from Changlimithang via Sangaygang was utilized to connect the BBS MCR and BT fiber as the backup link for live coverage.

The live streaming of the National day celebration was covered from 15<sup>th</sup> December, 2019 as a buildup programmes for the National day. There were more than 4000 viewers in BBS live streaming.

- 112th National	Day Celebrat		· · · · · · · · · · · · · · · · · · ·
-	ALC: NO		
Sec. 1	- 11 A	112th National Day Celebration	3 state tanks parties
Section and			1 In Long Same and I have
- Alto	100	News & Publics	Contractions in the Contraction of Stations
A	The second	And a second least time	🕒 Lonig Traige Stand Jonatia 🙏
-	di di	4020 390	Aprentings Burgtown
-122			· · · · · · · · · · · · · · · · · · ·
112	1000		This long anapped sees for
• toppetier 1			E Intellit mensee
STRAN SCIENCE		artikan kika tu	C terre lingt the searce lage to
			Reservation and the set of the se
			Solutional interferencements
Docellent		Suggestion The American State	Burn alliant New particular, Ball
			The Antipia generating
		Sugertee	3 Section States and all the part
			FA Andrew Serving Table Sold Strat Strat
		Seguritari Andre State and a second se	D thereitare personale
			Calification management
		Suggestion	📳 Sala-Tura Navk yaupar napaty 💗
			Characters merged see be for
		Septer	2 Tabatagituije mathemagnelienen
			<ul> <li>Bolar requires Talk bidd had</li> <li>Mapping</li> </ul>
		Sugartan	and the second se
		The descent second data (MT) (Tripp) a sign has been associated at the second of the second states which at (Tel Trip)	Contraction in the second

(Live Streaming of National Day celebration)



(Control room setup at Changlimithang)

## 6. Transmission station trouble shooting report for the year 2019.

Engineering department has visited 37 stations around the country several times to overcome the trouble shooting across the country. Engineering department has in fact tried all their best to keep the stations sustained by sending technical personals to various stations in order to control trouble shooting and work for its maintenance. There is two technical staff at Kanglung who monitors the eastern part and one at Gelephu who monitors over central parts of Bhutan, whereas the western and southern region is monitored from headquarter.





	Transmission station trouble shooting report for the year 2019								
SI.No	Date	Station Name	Dzongkhag	Work done					
1	01/03/2019	Ponchula	Mongar	Ponchula station, Mongar; FM complications was resolved. Dish Optimization was done and defective Fm transmitter was replaced.					
2	01/04/2019	Dukgakrling	Sarpang	Dungkarling station, Gelephu; Fm problem was resolved. Transmitter power was restored back to normal.					
3	01/08/2019	Dagapela and Khepisa	Dagana	BBS transmission division did Frequency interference analysis with <i>Tashi Cell</i> coordinated by BICMA.					
4	01/09/2019	Darjey dangra	Tsirang	Darjey Dangra station, Tsirang; TV problem was resolved. Satellite receiving decoder setting was restored back to normal.					
5	01/12/2019	khebesa	Dagana	Khebesa station, Dagana; Fm problem was resolved. Defective satellite receiving decoder was replaced.					
6	14/01/2019	Lungsigang	Zhemgang	Lungsigang station, Surey; Fm problem was resolved, and Decoder PID was restored back to normal.					
7	13-21/02/2019	dungkarling	Sarpang	Dungkarling, Gelephu station; re-roofing was completed and Khebisa, Dagana station's antenna was shifted to new tower.					
8	23/02/2019	Ponchula	Mongar	Ponchua station, Mongar; Fm problem was resolved. Satellite signal receiving dish was realigned and defective Fm transmitter was replaced.					
9	25/02/2019	Yongla	Pemagatshel	Yongla station, Pemagatshel; Fm problem was resolved. Cable splitter was normalized and has resolved the transmission reflection problem.					
10	03/02/2019	Yongla	Pemagatshel	Yongla; Fm problem resolved. Due to strong wind receiving dish was disturbed, thus dish was re- tuned and signal was brought back to normal.					
11	03/04/2019	Bubja	Trongsa	Bubja station, Trongsa; Fm problem was resolved. Defective LNB was replaced and signal was brought back to normal.					
12	03/06/2019	Kikela	Bumthang	Kikila station, Bumthang; Fm problem was resolved. Fm transmitter setting restored back to normal.					
13	03/09/2019	Morphula	Trashigang	Morphul, Trashigang station; TV problem was resolved. Replaced the defective receiver with new one.					
14	03/12/2019	dungkarling	Sarpang	Dungkarling; Fm problem was resolved. Transmitter output power was reset to normal.					
15	04/01/2019	Dagapela	Dagana	Dagapela, Dagana station; TV Problem was resolved. Decoder was retuned and signal was brought back to normal.					





16	04/05/2019	Compone	Zhomgong	Company station Zhomgang: TV problem was
16	04/05/2019	Gompong	Zhemgang	Gompong station, Zhemgang; TV problem was resolved. TV transmitter was set back to normal.
17	04/06/2019	Chophugompa	Pemagatshel	Chophu Gonpa, Pemagatshel; TV problem was resolved. Dish retuned.
18	04/08/2019	Thrima	Lhuntse	Thrima, Lhuntse station; TV and Fm problem were resolved. Dish was retuned.
19	13/04/2019	Yongla	Pemagatshel	Yongla station; Fm problem was resolved. Damaged LNB by lightening was replaced.
20	14/04/2019	Yangneer	Trashigang	Yangneer station; Generator was restored back to normal.
21	15/04/2019	Thonphu	Pemagatshel	Thonphu station; Fm and TV problem were resolved. Due to strong wind and lightening, dish was interrupted and LNB was damaged. Thus, dish was retuned and LNB was replaced.
22	18/04/2019	Zorchen	Trashigang	Zorchen; FM problem was resolved. Due to leakage in antenna connection, there was forward power reflection. Reconnection was completed and issue was thus solved.
23	22/04/2019	Bangtar	Samdrupjongkhar	Bangtar station; Shifted Fm antenna from Tashi cell tower and was installed to GI pole.
24	27/04/2019	Thonphu	Pemagatshel	Thonphu station; Due to lightening, decoder and LNB was damaged. Their replacement was done.
25	29/04/2019	Damji	Gasa	Gasa; Shifted TV and Fm antenna from BT tower and was installed to GI pole.
26	30/04/2019	Dorokha	Samtse	Dorokha station; Shelter problem was resolved. Due to strong wind, roof of station shelter were blown off. Reroofing was done and leakage problem was also resolved.
27	05/06/2019	Damji	Gasa	Damji station, Gasa; TV and FM problem was resolved. Decoder for TV channel -2 and FM was replaced.
28	05/11/2019	Chophugompa	Pemagatshel	Chophu station; Damaged LNB was replaced which is now working swiftly.
29	21/05/2019	Khanduphung	Samdrupjongkhar	Khanduphung station, Samdrupjongkhar; Rewiring was done for the electrical power circuit which was damaged by rats. DC power supply was damaged due to short-circuit in wiring. Thus DC controller board has to be replaced. 4 ways power splitter was damaged due to surge. It was replaced and transmission was brought back to normal.
30	22/05/2019	Gorina	Paro	Gorina station, Paro; Power problem was resolved; UPS rectifier was damaged due to surge. Transmission was brought back to normal from raw power. However need to replace 2 numbers of rectifiers.
31	23/05/2019	Lobnekha	Chukhha	Lobnekha station, Chukha; Dish was misaligned. It was re-tuned and transmission was brought back to normal.





32	25/05/2019	sendeng	Samtse	Sendeng, Dorokha station; Dish was misaligned.
				It was re-tuned and transmission was brought back to normal.
33	26/05/2019	Lungsigang	Zhemgang	Lungsigang; Resetting of Decoder PID was completed and transmission was brought back to normal.
34	27/05/2019	Saureni	Samtse	Saureni station, Samtse; The DC power supply card to ventilation system was damaged due to surge; 48V DC supply was bypassed from DC control board. Transmission was brought back to normal. However need to replace DC card.
35	27/05/2019	Bubja	Trongsa	Bubja station; Tv and Fm problem was resolved. Ventilation system was defective due to which there was excess heat in transmitter room resulting in shutting down of transmitter. Ventilation systems were restored back and transmission was normalized.
36	29/05/2019	bara	Samtse	Bara station, Tendu; LNB was damaged due to surge. It was replaced and transmission was brought back to normal.
37	30/05/2019	Kamji	Chukhha	Kamji station; UPS battery was swollen. Thus, the battery has to be replaced.
38	16/07/2019	Jantoegompa	haa	Jamtoe gompa, Haa station; FM problem was resolved. Dish was found damaged. However it was repaired and transmission was brought back to normal.
39	23/07/2019	Jantoegompa	haa	Jamtoe gompa, Haa station; FM problem solved. UPS battery was fully drained out due to power shutdown, and DC 48V was damaged due to surge. They were replaced and system was brought back to normal. Damaged LNB was replaced and transmission was brought back to normal.
40	31/07/2019	Kamji	Chukhha	Kamji Fm and TV problem solved. LNB was damaged due to lightening. It was replaced and transmission was brought back to normal.
41	08/07/2019	Darla	Chukhha	Darla station; TV and FM transmitter was damaged due to surge. Transmitter was replaced. Saureni station RF cable LNB was replaced which was damaged by lightning strike. Damaged Power supply to ventilation system was replaced. The entire transmitter fuse was burnt due to surge. It was replaced and transmission was brought back to normal.
42	08/08/2019	Chophugompa	Pemagatshel	Chotphu station; Due to moisture, LNB and transmission cable was damaged. It was replaced and transmission was brought back to normal.
43	14/08/2019	Ponchula	Mongar	Ponchula monger station; Due to decoder software issues, channels got changed. Resetting was done. Reflection power complication in one





				of the Fm transmitter was caused by the moisture in splitter; it was cleaned and issues were resolved.
44	19/08/2019	Dungar	Lhuntse	Dungar station, Lhuntse; Signal strength in receiving system was increased to avoid signal freezing.
45	21/08/2019	Thrima	Lhuntse	Thrima station; TV transmitter setting was reset and was brought back to normal.
46	23/08/2019	Nylamdung	Lhuntse	Nylamdung station; LNB was occlude due to dust which resulted in dropping of signal level. It was cleaned and re-cabling was done.
47	25/08/2019	Thonphu	Pemagatshel	Thonphu station; Due to strong lightening LNB was damaged. It was replaced and transmission was brought back to normal.
48	26/08/2019	Yongla	Pemagatshel	Yongla station; Transmitter audio cable was damaged by rats. It was replaced with new audio cables.
49	28/08/2019	Damji	Gasa	Gasa station; Power service cable was damaged due to surge. It was replaced and transmission was brought back to normal.
50	25/09/2019	Bubja	Trongsa	Bubja station;Decoder was hanged and RF output issue was detected in transmitter.Decoder was reset by resetting the transmitter, and brought back to normal.
51	28/09/2019	khepisa	Dagana	khepisa ; Satellite receiver was damaged due to surge. It was replaced and signal was tuned back to normal.
52	21/11/2019	Lungsigang	Zhemgang	Lungsigang station, surey; Rewiring was done for the ventilation system which was damaged by rats. Damaged LNB was replaced. Transmission was brought back to normal.
53	23/11/2019	Gagar	Trongsa	Gagar station, Trongsa; LNB was damaged due to moisture. It was replaced and transmission was brought back to normal.
54	12/11/2019	Darla	Chukhha	Darla station; Commercial power problem from BPC was resolved and transmission was brought back to normal.
55	13/12/2019	Saureni	Samtse	Saureni station; Fm transmitter was damaged. It was replaced and brought back to normal.
56	14/12/2019	bara	Samtse	Bara station; There was UPS over loading problem. Some of the load on UPS was bypassed and transmission was brought back to normal.

# 7. 111 programmes (Live Coverage/Recorded in 2019)

BBS has brought live coverage from across the country with 111 Live programmes including few recordings in 2019. We have one DSNG which has the capability of up-linking to satellite, two OB vans and one anycast. Vans were used for live coverage and recordings.





Followings are the programmes recorded/covered live in 2019.

#### DSNG Coverage report 2019

Date	Department	Venue	Equipment Utilized	Technical Duty	Remarks
30/01/19	MSD/TV2	Phuntsholing	DSNG	Sonam Jamtsho	Ethernet& Satellite
21/02/19	TV 2	Chanjiji Threater	DSNG	Dorji B	DSNG live
28/02/19	NCAD	RITH	DSNG	Dorji B	DSNG live

#### OB Van Coverage 2019

January							
Date	Department	Venue	Equipment Utilized	Technical Duty	Remarks		
01/02/2019	TV2	N/Assembly	OB Van	Dorji B	FPU (Opening)		
01/03/2019	TV2	N/Assembly	OB Van	Jigme Singye	FPU		
01/04/2019	TV 2	N/Assembly	OB Van	Jigme Singye	FPU		
01/07/2019	TV2	N/Assembly	OB Van	Dhendup Tshewang	FPU		
01/08/2019	TV2	N/Assembly	OB Van	Dhendup Tshewang	FPU		
01/09/2019	TV2	N/Assembly	OB Van	Dhendup Tshewang	FPU		
01/10/2019	TV2	N/Assembly	OB Van	Dhendup Tshewang	FPU		
01/11/2019	TV2	N/Assembly	OB Van	Dhendup Tshewang	FPU		
14/1/2019	TV2	N/Assembly	OB Van	Jigme Singye	FPU		
15/1/2019	TV2	N/Assembly	OB Van	Jigme Singye	FPU		
16/1/2019	TV2	N/Assembly	OB Van	Jigme Singye	FPU		
17/1/2019	TV2	N/Assembly	OB Van	Jigme Singye	FPU		
18/1/2019	TV2	N/Assembly	OB Van	Jigme Singye	FPU		
21/1/2019	TV2	N/Assembly	OB Van	Dhendup Tshewang	FPU		
22/01/19	TV2	N/Assembly	OB Van	Dhendup Tshewang	FPU		
23/1/2019	TV2	N/Assembly	OB Van	Dhendup Tshewang	FPU (Closing)		

February								
Date	Department	Venue	Equipment Utilized	Technical Duty	Remarks			
16/02/19	MSD/TV2	Changlimithang	OB Van	Sonam Dorji & Sanman	FPU			
17/02/19	MSD/TV2	Changlimithang	OB Van	Sonam Dorji & Sanman	FPU			
1/2/2019	TV 2	Chanjiji Stadium	OB Van	Sanam & Norbu	DSNG			





Мау								
Date	Department	Venue	Equipment Utilized	Technical Duty	Remarks			
23/05/19	TV 2	NA	OB Van	Dorji	FPU			
24/05/19	TV 2	NA	OB Van	Sonam Jamtsho	FPU			
27/05/19	TV 2	NA	OB Van	Sonam Jamtsho	FPU			
28/05/19	TV 2	NA	OB Van	Sonam Jamtsho	FPU			
29/05/19	TV 2	NA	OB Van	Sonam Jamtsho	FPU			
30/05/19	TV 2	NA	OB Van	Sonam Jamtsho	FPU			
31/05/19	TV 2	NA	OB Van	Sonam Jamtsho	FPU			

June							
Date	Department	Venue	Equipment Utilized	Technical Duty	Remarks		
06/03/2019	TV2	NA	OB Van	Jigme Singye	FPU		
06/04/2019	TV2	NA	OB Van	Jigme Singye	FPU		
06/05/2019	TV2	NA	OB Van	Jigme Singye	FPU		
06/06/2019	TV2	NA	OB Van	Jigme Singye	FPU		
06/07/2019	TV2	NA	OB Van	Jigme Singye	FPU		
06/10/2019	TV2	NA	OB Van	Sonam Jamtsho	FPU		
06/11/2019	TV2	NA	OB Van	Sonam Jamtsho	FPU		
06/12/2019	TV2	NA	OB Van	Sonam Jamtsho	FPU		
13/6/2019	TV2	NA	OB Van	Sonam Jamtsho	FPU		
14/6/2019	TV2	NA	OB Van	Sonam Jamtsho	FPU		
18/6/2019	TV2	NA	OB Van	Sonam Jamtsho	FPU		
19/6/2019	TV2	NA	OB Van	Jigme Singye	FPU		
20/6/2019	TV2	NA	OB Van	Jigme Singye	FPU		
21/6/2019	TV2	NA	OB Van	Jigme Singye	FPU		
23/6/2019	TV2	NA	OB Van	Jigme Singye	FPU		
24/6/2019	TV2	NA	OB Van	Jigme Singye	FPU		
25/6/2019	TV2	NA	OB Van	Jigme Singye	FPU		
26/6/2019	TV2	NA	OB Van	Sonam Jamtsho	FPU		
27/06/19	TV2	NA	OB Van	Sonam Jamtsho	FPU		

	August								
Date	Department	Venue	Equipment Utilized	Technical Duty	Remarks				
18/08/19	TV2	PM Modi's Visit	OB Van	Dorji	FPU				
23/08/19	TV2	Mountain Echo	Do	Sonam Jamtsho	RUB				
24/08/19	TV2	Do	Do	Sonam Jamtsho	RUB				
25/08/19	TV2	Do	Do	Sonam Jamtsho	RUB				





Date	Department	Venue	Equipment Utilized	Technical Duty	Remarks
21/02/19	TV2	Changlimithang	Anycast	Sonam Jamtsho	FPU
15/03/19	TV2	Paro	Anycast	Sonam Jamtsho	DSNG
16/03/19	TV2	Paro	Anycast	Sonam Jamtsho	DSNG
17/03/19	TV2	Paro	Anycast	Sonam Jamtsho	DSNG
18/03/19	TV2	Paro	Anycast	Sonam Jamtsho	DSNG
19/03/19	TV2	Paro	Anycast	Sonam Jamtsho	DSNG
04/10/19	NCAD	Phuntsholing	Anycast	Dorji B & S Jamtsho	Live Streaming-RIGSS
16/08/19	TV2	Paro	Anycast	Dawa & S Dorji	Live coverage- Arrival of H.E the PM Modi of India.
16/08/19	TV2	Simtokha Dzong	Anycast	Sonam Jamtsho & Sanman	Live Coverage- Inaugural ceremony by H.E the PM Modi of India.
16/08/19	TV1	Tashicho Dzong	Anycast	Dhendup T & J Singye	His Majesty's Audience
17/08/19	TV1	Tashicho Dzong	Anycast	Do	Lunch On

#### Anycast Coverage report 2019

# Data Video Coverage 2019

Date	Department	Venue	Equipment Utilized	Technical Duty	Remarks
13/03/19	MSD	RUB	Data Video	Sonam Jamtsho	UN Program
30/03/19	MSD	YDF	Do	Sonam Jamtsho	The Voice
31/03/19	MSD	YDF	Do	Sonam Jamtsho	Do
04/06/2019	MSD	YDF	Do	Sanman Gurung	Do
04/07/2019	MSD	YDF	Do	Sanman Gurung	Do
13/04/19	MSD	YDF	Do	Sonam Jamtsho	Do
14/04/19	MSD	YDF	Do	Sonam Jamtsho	Do
20/04/19	MSD	YDF	Do	Sanman Gurung	Do
21/04/19	MSD	YDF	Do	Sanman Gurung	Do
27/04/19	MSD	YDF	Do	Sonam Jamtsho	Do
28/04/19	MSD	YDF	Do	Sonam Jamtsho	Do
05/04/2019	MSD	YDF	Do	Sanman Gurung	Do
05/05/2019	MSD	YDF	Do	Sanman Gurung	Do
18/05/19	MSD	YDF	Do	Sonam Jamtsho	Do
19/05/19	MSD	YDF	Do	Sonam Jamtsho	Do
06/01/2019	MSD	YDF	Do	Sanman Gurung	Do
06/02/2019	MSD	YDF	Do	Sanman Gurung	Do
06/08/2019	MSD	YDF	Do	Sonam Jamtsho	Do
06/09/2019	MSD	YDF	Do	Dhendup Tshewang	Do
15/06/19	MSD	YDF	Do	Dhendup Tshewang	Do
16/06/19	MSD	YDF	Do	Jigme Singye	Do





22/06/19	MSD	YDF	Do	Jigme Singye	Do
23/06/19	MSD	YDF	Do	Dhendup Tshewang	Do
29/06/19	MSD	YDF	Do	Dhendup Tshewang	Do
30/06/19	MSD	YDF	Do	Jigme Singye	Do
07/06/2019	MSD	YDF	Do	Jigme Singye	Do
07/07/2019	MSD	YDF	Do	Dhendup Tshewang	Do

	KBS van Coverage report 2019										
			May								
Date	Department	Venue	Equipment Utilized	Technical Duty	Remarks						
23/05/19	TV 1	NC	OB Van	Dorji	NC						
24/05/19	TV 1	NC	OB Van	Jigme Singye	NC						
27/05/19	TV 1	NC	OB Van	Jigme Singye	NC						
28/05/19	TV 1	NC	OB Van	Jigme Singye	NC						
29/05/19	TV 1	NC	OB Van	Jigme Singye	NC						
30/05/19	TV 1	NC	OB Van	Jigme Singye	NC						
31/05/19	TV 1	NC	OB Van	Jigme Singye	NC						

			June		
Date	Department	Venue	Equipment Utilized	Technical Duty	Remarks
06/03/2019	TV1	NC	OB Van	Sonam Jamtsho	NC
06/04/2019	TV1	NC	OB Van	Sonam Jamtsho	NC
06/05/2019	TV1	NC	OB Van	Sonam Jamtsho	NC
06/06/2019	TV1	NC	OB Van	Sonam Jamtsho	NC
06/07/2019	TV1	NC	OB Van	Sonam Jamtsho	NC
06/10/2019	TV1	NC	OB Van	Jigme Singye	NC
06/11/2019	TV1	NC	OB Van	Jigme Singye	NC
06/12/2019	TV1	NC	OB Van	Jigme Singye	NC
13/6/2019	TV1	NC	OB Van	Jigme Singye	NC
14/6/2019	TV1	NC	OB Van	Jigme Singye	NC
18/6/2019	TV1	NC	OB Van	Jigme Singye	NC
19/6/2019	TV1	NC	OB Van	Sonam Jamtsho	NC
20/6/2019	TV1	NC	OB Van	Sonam Jamtsho	NC
21/6/2019	TV1	NC	OB Van	Sonam Jamtsho	NC
23/6/2019	TV1	NC	OB Van	Sonam Jamtsho	NC
26/6/2019	TV1	NC	OB Van	Jigme Singye	NC





Administration and Finance Department has dedicated its service to maintain sustainability, efficiency and accountability of the organization. It has ensured the sustainability of finance, looked after administrative and logistics resources, and assist in procuring process to provide quality services, thereby improving the efficiency and functioning of the organization.

2019 was occupied with the state visit of Prime Minister Narendara Modi of India, visit of Their Imperial prince and princess of Japan, and with the hosting of AIBD 45<sup>th</sup> General Conference and Associated Meetings.

The nation has witnessed the 2 days state visit of Prime Minister of India from 17<sup>th</sup> -18<sup>th</sup> August, 2019 at the invitation of Prime Minister Dr.Lotay Tshering. The visit of His Excellency was successfully covered by BBS, and AFD has played its vital role in rendering its managerial services.

Meanwhile Their Imperial Highness crown prince Hisahito and princess Akishino of Japan has also made 10 days private visit to Bhutan at the invitation of His Majesty the king. Their Imperial Highness has arrived in Bhutan on 17<sup>th</sup> August, 2019. Accordingly, their imperial highness visit was well covered with the assistance of AFD in providing administrative supports.



While the important events were broadcast successfully, BBS has also hosted the  $45^{\text{th}}$  AIBD General Conference and Associated Meetings which was held from  $22^{\text{nd}} - 25^{\text{th}}$  August, 2019 in Paro. AFD has carried the sole responsibility in coordinating the meeting. AFD has remained engaged in its preparation and organizing the event. Around 65 international guests have participated in the event including 10 officials from AIBD.

ANNUAL REPORT

(Hon'ble Lyonpo Karma Donnen Wangdi with the delegates of AIBD).

Despite being unfamiliar in organizing an international event, BBS as a host was applauded and appreciated for its achievement by AIBD and the other member countries.

While BBS carried its responsibilities in covering all the news and keeping the nation informed and entertained, it has also observed its 20 years of service to the nation. AFD once again had coordinated the celebration to honor the day.





Due to tight budget, AFD has coordinated in country trainings with two trainers from ABU. ABU In country Capacity Building was held from  $14^{th} - 17^{th}$  May, 2019. It was mainly focused in training the TV and Radio Producer to assist them in their everyday productions.



(Producers/Anchors of Radio and TV with the Trainees from ABU)

However with the sponsorship support from Asia Pacific Broadcasting Union (ABU), Asia Pacific Institute of Broadcasting Development (AIBD) and Thai Public Broadcasting Services (TBS), the organization has managed to send some staff to attend the following meetings, study visit, conference, summit, course, workshops and trainings. BBSCL became a member of ABU in 1997 and AIBD in 2000. Most of the trips were either fully or partially funded by the sponsors:

# List of trainings and workshops availed by BBS staff in the year 2019:

- 1. SANOG 33 for ICT Professionals from 12<sup>th</sup> 16<sup>th</sup> January, 2019 in Thimphu.
- 2. Office Management Training from 14th January-2nd February, 2019 at Computer and Management Institute, Phuntsholing.
- 3. Vehicle Mechanic Maintenance from 11<sup>th</sup> January-2<sup>nd</sup> February, 2019 at Technical Training Institute, Samthang.
- Workshop on The Emotional First Aid organized by Royal Tutorial Project from 8<sup>th</sup> 15<sup>th</sup> February, 2019 in Thimphu.
- 5. Study Tour in Myanmar as a token of appreciation for the recipients of four gold medalists from 12<sup>th</sup> 16<sup>th</sup> February, 2019.
- 6. ABU Dance Festival from  $7^{th} 10^{th}$  March, 2019 in New Delhi, India.
- AIBD/IPDC-UNESCO Regional Workshop on Addressing Gender Bias from 27<sup>th</sup> -29<sup>th</sup> March, 2019 in Malaysia, Kuala Lumpur.
- ABU Digital Broadcasting Symposium from 4<sup>th</sup> 7<sup>th</sup> March, 2019 in Kuala Lumpur, Malaysia.
- 9. Training on Bhutanese Accounting Standards 2015 from 15<sup>th</sup> 17<sup>th</sup> April, 2019 in Thimphu.
- 10. C4D Strategic Action Plan Consultation Workshop from 18<sup>th</sup> 19<sup>th</sup> April, 2019 in Paro.
- 11. Computer Networks and Server Administration Essential for Broadcast Engineers from 22<sup>nd</sup> April to 3<sup>rd</sup> May, 2019 in New Delhi, India.



- 12. AIBD/NBT Regional Workshop on 'Media's Role in Coping with Disinformation from 2<sup>nd</sup> 4<sup>th</sup> April, 2019 in Bangkok, Thailand.
- 13. Training on Motion graphics for intermediate level 2D animators from 1<sup>st</sup> 12<sup>th</sup> April 2019 in Thimphu.
- 14. ABU Children's Drama Co-Production 16th Series, (First Meeting) from 2<sup>nd</sup> 4<sup>th</sup> April, 2019 in Malaysia, Kuala Lumpur.
- 15. Workshop on 'Sound, lighting and video' conducted by Bhutan Sound and Light with three from 25<sup>th</sup> -27<sup>th</sup> April, 2019 in Paro.
- 16. ABU Prizes In-Country Workshop from 14th-17th May, 2019.
- 17. Training on Cyber Security from 23<sup>rd</sup> -25<sup>th</sup> May, 2019 in Thimphu.
- 18. Broadcast Asia from  $18^{th} 20^{th}$  June, 2019 in Singapore.
- 19. Asia's first Mobile Journalism Conference from 28<sup>th</sup> 29<sup>th</sup> June, 2019 in Bangkok, Thailand.
- 20. 16th Asia Media Summit from 12<sup>th</sup> 14<sup>th</sup> June, 2019 in Cambodia.
- 21. Workshop on creating Awareness on CG Guidelines for the Company Secretaries of SOEs under Ministry of Finance on 27<sup>th</sup> June, 2019 in Thimphu.
- 22. BtNOG6-Conference and Meeting from 3<sup>rd</sup> -7<sup>th</sup> June, 2019 in Paro.
- 23. Annual Coordination Meeting between National Focal Point (NPF) and Sectoral Focal Points (SFPS) from 1<sup>st</sup> -3<sup>rd</sup> July, 2019 in Bumthang.
- 24. Training on ABU Digital Conference from 3<sup>rd</sup> 4<sup>th</sup> July, 2019 in Kuala Lumpur, Malaysia.
- 25. Sub-Regional Workshop on Updating the National Copyright Framework of South-Asian Countries and Natural Seminar on Copyright and Related Rights from July 22<sup>nd</sup> -26<sup>th</sup>, 2019 in Paro and Thimphu.
- 26. Training on "Global Contents Producing and Distributing Training Course' hosted by Ministry of Science, ICT (MSIT) and organized by National IT Industry Promotion Agency (NIPA) and Korea Radio Promotion Association (RAPA) from 19<sup>th</sup> August – 6th September, 2019 in Seoul, South Korea.
- 27. Two-day Media Workshop, themed "Climate Change, Solutions and the SDGs" 3 to 4 SeptemberTashi Namgay Resort, Paro.
- 28. Young Photographers Project from 15<sup>th</sup> -19<sup>th</sup> September, 2019 in Bangkok, Thailand.
- 29. Co-production Workshop (ASEAN WISDOM MEDIA) from 8<sup>th</sup> -12<sup>th</sup> October, 2019 in Bangkok, Thailand.
- 30. Gender Safety and Equality from  $16^{th} 20^{th}$  October, 2019 in Senegal.
- 31. 56th ABU General Assembly and Associated Meetings from 17<sup>th</sup> -22<sup>nd</sup> November, 2019 in Tokyo.
- 32. Workshop on Communication and Development (C4D) materials for Disability Advocacy from 22<sup>nd</sup> 24<sup>th</sup> November, 2019 in Phuntsholing.
- AIBD/CMF Regional Seminar on Community Media Centres 27<sup>th</sup> -29<sup>th</sup> November 2019 in South Korea.



- 34. Production of a Documentary on the participation of Bhutanese Judoka at the South Asian Games from  $4^{th} 10^{th}$  December, 2019 in kathmandu, Nepal.
- 35. ABU's first ever Media Lab Days from 16-17 December, 2019 in Bangkok.

# **Royal Civil Service Commission medal recipients of BBS for the year 2019:**

The Chief Executive Officer of BBSCL awarded the Royal Civil Service Award Medals to 34 employees of the BBS on 12<sup>th</sup> December, 2019 with the recipients of 5 gold, 7 silver and 22 bronze for serving various years in BBS.



(RCSC Medal Recipients)



# CORPORATE GOVERNANCE REPORT 2019

The Company complied with the Companies Act of Bhutan 2016 and the Corporate Governance Guidelines for State Enterprise 2019. Eight (8) Board Meetings was held in the year 2019 and the gap between two meetings did not exceed three months in accordance with the Companies Act of Bhutan 2016 and CG Guidelines for State Enterprise 2019.

Furthermore, Board made official visit to the office and met with the management and staff on different occasions to deliberate issues confronting the company.

## **Board Remuneration**

As in the previous year, the Board Directors received a fixed amount of money as sitting fee. Each Director is paid a sitting fee of Nu. 5,000 (Five thousand) per sitting for every Board Meeting.

Sl.No	Name	Designation	Agency	Number of Meetings Attended
1.	Mr. Kesang Wangdi	Chairperson	Secretary, Cabinet Secretary	5
2.	Mr. Tashi Penjore	Director	Director of Law and Order, MoHCA	6
3.	Mr.Namgyel Wangchuk	Director	Chief Budget Officer, MoF	7
4.	Mr. Karma Galleg	Independent Director	Specialist RMA	7
5.	Mrs. Rinchen Dema	Director	Chief of Division, Dept. of SAARC and Regional Organizations. MFA	4
6.	Mr.Tshering Wangchuk	Non-Independent Director	Chief Executive Officer	8

# **Board Meetings**

**Note:** Mr. Kesang Wangdi(Chairperson) superannuated from the service at the end of August, 2019 and subsequently resigned from the BBS board.

# **Annual General Meeting**

The 16th Annual General Meeting (AGM) of BBSCL was held on 22<sup>nd</sup> March 2019 in BBSCL Board Room, Headquarter, Thimphu. The retirement of Mr. Kesang Wangdi, Mr.Tashi Penjore, Mr. Namgyel Wangchuk, Mr. Karma Galleg and Mrs. Rinchen Dema from BBS Board was endorsed and reappointed respectively. AGM endorsed the Royal Audit Authority appointment of A.N Chatterji and Co, Chartered Accountants of Kolkata, India to conduct the Statutory Audit for 12 months period ended 31.12.2018.

The payment of the remuneration of the Chief Executive Officers and Directors was approved and endorsed during the 16th AGM.



- 1. Information on the company subsidiaries.
- 2. Director's shareholding with particulars such as number, description and amount of shares in, or debentures of, the company or any other body corporate, being the company's subsidiary or holding company. Ministry of Finance is the sole shareholder.
- 3. Reasonably foreseeable material risks that may include: risks that are specific to the industry or the geographical areas in which the company operates, financial market risks including interest rate or currency risk, risk related to off balance sheet transactions, business conduct risks and risks related to the environment

Followings are the risks that are specific to the BBS:

- a. With the rapid development of audio visual technology, BBS is lagging behind in terms of equipment while the rest of the world is already into High Definition, 4K and a few advanced countries already broadcasting in 8K. The entire broadcast chain must be upgraded into "High Definition" at the earliest as we are already working with an obsolete broadcast system. It's very difficult to purchase the spare parts as most of the factories have already stopped production of standard definition spares.
- b. The other risk that needs to be urgently implemented is our proposal to build another BBS station at Gyalposhing. Even if BBS headquarters is affected by, let's say an earthquake, we can continue to broadcast from Gyalposhing.
- c. Although BBS is unofficially considered a Public Service Broadcaster, we are still required to generate 50% of our current budget thus compromising on the objectives of fair and timely news. For example programmes that are funded, the content is dictated by the institution that pays for the production. In such cases it's impossible to be fair and balanced. There are times when commercial productions praise a project and news on the other hand tells a totally different story. This could cause confusion to our viewers and in the long run, they may lose their trust in BBS.
- d. As for revenue generation it has been declining due to the following reasons:
  - a. Ads and announcements shifted to mobile and social media platforms.
  - b. Ministries now use e-portal and do not advertise with BBS anymore.
  - c. Media related budget drastically slashed for all 20 Dzongkhags.
  - d. Royal felicitations stopped causing a loss of Nu. 12 million.
  - e. Telecom, Banks and Pvt. Sector uses reality shows for their ads as they are cheaper since the Pvt. Sector have the flexibility to negotiate the rates.
  - f. With the mushrooming of private production houses which have the advantage of being flexible in negotiating the rates as well as have sufficient time to produce quality products.
  - g. International ads cannot be broadcasted due to the culture sensitivities in terms of dress codes.
  - h. Presently working on covering of National and International event, coverage with Bhutan becoming a destination for workshops, seminars and conferences.



- 4. Key issues that may materially affect the performance of the company or that may have significant impacts on the stakeholders
  - BBS is still broadcasting its contents in Standard Definition (SD) format where as the receiver end has already shifted to HD and 4K and some even to 8K. There are huge problems in getting the updates and spare parts of the equipment. Moreover there is shortage of FM transmitters and spare parts which has hindered

the normal radio broadcast transmission.





# FINANCIAL STATEMENTS 💎

(a) Inventances     6     336,067 18       (b) Sundy Debtors     7     12,983,345,64       (c) Cash & Cash Equivalents     8     102,505,712,14       (d) Other Current Assets     -9     14,203,289,08       (e) Loans & Advances     -9     14,203,289,08       Total Current Assets     -9     134,518,294,49       Total Current Assets     -9     134,518,294,49       Total Current Assets     -9     134,518,294,49       FQUITY & LIABILITTIES     -97,412,805,69       Shareholders' Equity     -9     -97,412,805,69       (a) Share Capital     1     130,835,100,00       (b) Reserves & Surphus     2     -911,794,725,91       Total Shareholders' Equity     -92,291     -914,4272,91       Current Liabilities & Provisions     11     10,105,697,78       (c) Current Liabilities & Provisions     12     144,877,285,00       Total Current Liabilities & Provisions     12     144,877,285,09       Total Shareholders' Equity     -92     -92,412,406,409       Significant Accounting Policies & Notes on Accounts     22       The Schedules referred to above form an integral part of the Statement of Financtal Position     -       As per our attached Report of even date     -     -       For A.N. Chatterjee & Co.     -     -	5,9; 7, 1,64 182,35 483,44 19,44,54 19,44,54 19,44,54 19,44,54 14,56 15,11	2018
ASSETS     3     200,687,272,74       Non-Current Assets     3     200,687,272,74       Property, Plant & Equipments     3     200,687,272,74       January Bit Assets     4     6,924,767,41       O Defer Non-Current Assets     4     6,924,767,41       O Doff Non-Current Assets     4     6,924,767,41       O Doff Non-Current Assets     4     6,924,767,41       Outer Non-Current Assets     6     30,667,718       Outer Non-Current Assets     7     12,943,345,64       O Defer Non-Current Assets     9     14,239,789,98       O Date Current Assets     9     14,239,789,98       Total Current Assets     9     14,239,789,98       Total Current Assets     9     14,239,789,98       Outer Suppose     1     130,835,100,00       B) Reservo & Suppos     1     130,835,100,00       D) Reservo & Suppos     1     130,835,100,00       O Current Liabilities & Provisions     1     10,105,697,78       O Current Liabilities & Provisions     1     10,105,697,78       Total Current Liabilities & Provisions     1     10,	292.27 5.95 1.84 182.27 483.44 19.43 19.43 19.43 14.55 14.55 14.55 14.55 1124.45	750, 165 2 974, 400 6 774, 277 2 643,866 9 321,565 0 464, 278 0 808,534 1 426,003 9 512,913 6 561,476 2 191,647 3
(1) Fixed Assets     3       Property, Plant & Equipments     3       Intangible Assets     4       Capital Work in Progress     4       (2) Deferred Tax Assets     5       (3) Other Non-Current Assets     5       (4) Interview Tax Assets     5       (5) Other Non-Current Assets     5       (6) Other Non-Current Assets     6       (7) Other Non-Current Assets     6       (8) Non-Current Assets     7       (9) Start Quebtaris     7       (10) Other Current Assets     8       (10) Other Current Assets     9       (11) Cash & Cush Equivalents     8       (12) Other Start Assets     9       (13) Other Start Start Start     9       (14) Other Current Assets     9       (14) Other Current Assets     9       10) Gutter Current Assets     9       1134,518,294,49     9       124,232,386,69     9       Foldal Current Assets     1       134,518,294,49     9       14,253,380,49     9       154,518,294,49     9       154,518,294,49     9       161,014,675,697,78     1       174,124,877,245,00,00     1       18     10,105,697,78       19,104,487,72,259     1       1	5,9 7 1,64 182,32 483,44 19,42 19,42 19,42 19,42 14,56 5,77 1244,56	974,403,60 774,277,2 643,866,9 321,565,0 464,278,0 808,534,1 426,003,0 512,913,8 561,476,2 191,647,2
Property, Plant & Equipments Explaid Work in Fragress (2) Deferred Tax Asset (3) Other Non-Current Assets (4) Invernants (4) Invernants (4) Non-Current Assets (4) Invernants (4) Non-Current Assets (4) Invernants (4) Non-Current Assets (4) Invernants (4) Non-Current Assets (4) Invernants (4) Other Current Assets (4) Invernants (4) Other Current Assets (4) Invernants (4) Other Current Assets (4) Other Current Assets (5) Cath & Cash Equivalents (6) Other Current Assets (7) Cath & Cash Equivalents (6) Other Current Assets (7) Cath & Cash Equivalents (8) Other Current Assets (9) Hatter (1) Cath & Cash Equivalents (9) Other Current Assets (9) Other Current Assets (9) Other Current Assets (9) Cath Current Assets (9) Footal Current Assets (9) Reserves & Supplus (9) Reserves & Supplus (9) Provisions (9) Current Liabilities & Provisions (9) Current Liabilities & Provisions (9) Current Liabilities & Provisions (9) Provisi	5,9 7 1,64 182,32 483,44 19,42 19,42 19,42 19,42 14,56 5,77 1244,56	974,403,60 774,277,2 643,866,9 321,565,0 464,278,0 808,534,1 426,003,0 512,913,8 561,476,2 191,647,2
Interprise     4:136,468.66       Capital Work-in Progress     4       (2) Deferred Tax Assets     5       Total Non-Current Assets     5       (3) Other Non-Current Assets     5       (4) Deferred Tax Asset     5       (5) Other Non-Current Assets     5       (6) Sondty Debtors     6       (7) Other Non-Current Assets     6       (8) Sondty Debtors     7       (9) Other Current Assets     8       (10) Other Current Assets     8       (10) Other Current Assets     8       (10) Other Current Assets     9       (11) Other Current Assets     9       (12) Other Current Assets     10       4.553,380,49     10       10 4.255,380,49     10       10 4.455,294,49     10       10 4.455,294,49     10       10 4.455,100,00     14,457,422,465,69       EQUITY & LIABILITIES     14,457,422,465,69       Shareholders' Equity     1       (a) Share Capital     1       (b) Base Capital     1       (current Liabilities & Provisions     11       (a) Current Liabilities & Provisions     11       (b) Provisions     11       (current Liabilities & Provisions     12       144,457,225,00     145,692,782,78       <	5,9 7 1,64 182,32 483,44 19,42 19,42 19,42 19,42 14,56 5,77 1244,56	974,403,60 774,277,2 643,866,9 321,565,0 464,278,0 808,534,1 426,003,0 512,913,8 561,476,2 191,647,2
Capital Work-in Frogress     4     6.924.767.41       (3) Defer Non-Current Assets     4     6.924.767.41       (3) Defer Non-Current Assets     4     6.924.767.41       (3) Defer Non-Current Assets     4     6.924.767.41       (4) Inventories     6     526.667.18       (9) Sondy Dehtors     7     12.983.45.64       (1) Cash & Cash Equivalence     6     526.667.18       (1) Cash & Cash Equivalence     6     102.903.712.14       (1) Other Current Assets     9     14.237.299.08       (1) Coash & Advances     9     14.237.299.08       (2) Deference     9     14.237.299.04       (2) Other Current Assets     10     4253.300.49       Total Current Assets     9     134.538.294.49       Total Current Labilities & Advances     1     130.835,100.00       (2) Branc Capital     1     130.835,100.00       (2) Current Liabilities & Provisions     2     311.294.725.91       Current Liabilities & Provisions     11     10.105.697.78       (3) Provisions     13     10.105.697.78       Total Current Liabilities & Provisions     11     10.105.697.78       (3) Provisions     11     10.105.697.78       Total Current Liabilities & Provisions     11     10.105.697.78       Total Current Liabili	7 1,64 1402,75 4453,44 19,42 19,42 14,56 14,56 14,56 14,56 14,56 14,56 14,56	774,277,2 643,866,9 321,565,0 464,278,0 808,534,1 426,003,0 512,913,8 561,476,2 191,647,2
14) Otherred Tax Asset     4     6.924,767,41       13) Other Non-Current Assets     5     182,345,565,01       Current Assets     6     336,067,18       (a) Interment Assets     6     336,067,18       (b) Sundty Debtors     7     112,983,145,64       (c) Cash & Cash Equivalents     6     336,067,18       (d) Other Current Assets     9     14,299,789,06       (e) Contract Assets     9     14,299,789,06       (f) Other Current Assets     9     14,299,789,06       Total Current Assets     9     14,299,789,06       Total Current Assets     9     134,518,294,49       Total Current Assets     9     134,518,294,49       FQUITY & LIABILITIES     997,412,406,69       Food Shareholders' Equity     1     130,835,100,00       (e) Reservos & Surphas     2     311,794,725,91       Total Shareholders' Equity     42,402,925,25,91     42,402,925,25,91       Current Liabilities     11     10,105,697,78       (f) Provisions     12     144,877,285,00       Total Shareholders' Equity     22       Significant Accounting Policies & Notes on Accounts     23       Significant Accounting Policies & Notes on Accounts     23       Significant Accounting Policies & Notes on Accounts     24       Signifi	182,3 483,4 19,4 84,5 14,5 5,7 124,5 9 124,5 9	121,565,0 464,278,0 808,534,1 426,003,0 512,913,8 561,476,2 191,647,2
Total Non-Current Assets     463,094,514.20       (a) Inventances     6       (a) Inventances     6       (b) Sundty Debtars     7       (c) Cash & Cash Equivalents     8       (d) Other Current Assets     9       (e) Coanse & Advances     9       (f) Cash & Advances     10       (f) Cash & Advances     9       (f) Cash & Advances     9       (f) Cash & Advances     9       (f) Cash & Advances     10       (f) Cash & Advances     10       (f) Carrent Assets     11       (f) Current Liabilities & Provisions     11       (f) Current Liabilities & Provisions     12       (f) Current Liabilities & Provisions     13       (f) Current Liabilities & Provisions     13       (f) Current Liabilities & Provisions     12       (f) Current Liabilities & Provisions     13       (f) Current Liabilities & Provisions     13       (f) Curre	483.44 88 19.42 84.57 14.56 5.13 124.56	464,278 D 808,534 1 426,003 0 512,913 B 561,476 2 191,647 2
Current Assets (a) Investments (b) Sundry Debtors (c) Cash & Cash Equivalents (c) Cash	8 19.4.5 84.5 14.5 5.1 124.50	808,534 1 426,003.0 512,913.8 561,476.2 191,647.2
eb Sundry Debtors     7     12,983,345.64       (c) Cash: & Cash: & Current Assets     8     100,203,712.14       (d) Other Current Assets     9     14.239,299,06       (e) Course & Advances     10     4255,380,49       TOTAL ASSETS     10     4255,380,49       FOULTY & LIABILITIES     134,518,294,40       Shareholders' Equity     1     130,835,100,00       (e) Sharecoside     1     130,835,100,00       (f) Reserves & Surphas     1     130,835,100,00       Total Shareholders' Equity     442,629,825,91       Current Liabilities & Provisions     11     10,105,697,78       (e) Current Liabilities & Provisions     12     144,877,285,00       Total Shareholders' Equity     2     144,877,285,00       Current Liabilities & Provisions     11     10,105,697,78       (h) Previsions     11     144,877,285,00       Total Current Liabilities & Provisions     12     144,877,285,00       Total ShareholDERS'S EQUITY & LIABILITIES     597,412,808,69       Significant Accounting Policies & Notes on Accounts     22       The Schedules referred to above form an integral part of the Statement of Financtal Position     As per our attached Report of even date       For A.N. Chatterjee & Co.     Chairper	19.43 84.51 14.56 5.71 124.50	426,003.0 512,913.8 561,476.2 191,647.2
16) Cash & Cash Equivalents     8     102,503,712,14       (d) Other Current Assets     9     14,239,799,04       (e) Lons & Advances     9     14,239,799,04       10     4,255,300,49     134,518,294,49       FOTAL ASSETS     997,412,808,69       EQUITY & LIABILITIES     997,412,808,69       Shareholders' Equity     1     130,835,100,00       (e) Breacross & Surplus     1     130,835,100,00       (f) Reserves & Surplus     1     130,835,100,00       (f) Reserves & Surplus     1     130,835,100,00       (f) Reserves & Surplus     1     130,835,100,00       (h) Reserves & Surplus     1     10,105,697,78       Current Liabilities & Provisions     1     10,105,697,78       Total Current Liabilities & Provisions     1     10,105,697,78       Total Current Liabilities & Provisions     1     14,877,285,00       Total Current Liabilities & Notes on Accounts     22       Significant Accounting Policies & Notes on Accounts     22       The Schedules referred to above form an integral part of the Statement of Financial Position     As per our attachod Report of even date       For A.N. Chatterjee & Co.     Chaiper	84,5) 14,54 5,14 124,90	512,913.8 561,476.2 191,647.2
(d) Other Current Assets     9     14.239.289.08       (n) Loans & Advances     10     4255.380.49       Total Current Assets     10     4255.380.49       TOTAL ASSETS     997.412,885.69       EQUITY & LIABILITIES     997.412,885.69       Shareholders' Equity     1     130,835,100.00       (a) Share Capital     1     130,835,100.00       (b) Reserves & Surphus     2     311,794,725.91       Current Liabilities     11     10,105,697.78       (b) Provisions     12     144,877,285.00       Total Shareholders' Equity     12     144,877,285.00       Current Liabilities & Provisions     12     144,877,285.00       Total Shareholders' Equity     13     10,105,697.78       (b) Provisions     12     144,877,285.00       Total Shareholders' Equity     13     10,105,697.78       (b) Provisions     12     144,877,285.00       Total SHAREHOLDERS'S EQUITY & LIABILITIES     597.412,806,60       Significant Accounting Policies & Notes on Accounts     22       The Schedules referred to above form an integral part of the Statement of Financtal Position     As per our attached Report of even date       For A.N. Chatterjee & Co.     Chatper	14,50 5,10 124,50	561,476.2 191,647.2
10     4.255,380.49       Total Current Assets     10     4.255,380.49       TOTAL ASSETS     134,538,294.49       FQUITY & LIABILITIES     134,538,294.49       Shareholders' Equity     1     130,835,100.00       (b) Reserves & Surphus     2     311,794,725.91       Total Shareholders' Equity     442,629,825.91       Current Liabilities & Provisions     11     10,105,647,78       (a) Current Liabilities & Provisions     11     10,105,647,78       Total Shareholders' Equity     144,877,285.00     134,887,280,78       Current Liabilities & Provisions     12     144,877,285.00       Total Current Liabilities & Provisions     13     134,887,280,78       Total Shareholders' Equity     22     134,887,280,78       Significant Accounting Policies & Notes on Accounts     22       The Schedules referred to above form an integral part of the Statement of Financtal Position     As per our attached Report of even date       For A.N. Chatterjee & Co.     Chatper	5,14	191,647.2
TOTAL ASSETS     997.412,808.69       EQUITY & LIABILITIES     10,835,100.00       Shareholders' Equity     1       (a) Share Capital     1       (b) Reserves & Surphus     2       Total Shareholders' Equity     442,659,825,91       Current Liabilities & Provisions     11       (a) Current Liabilities & Provisions     11       (b) Provisions     11       Total Current Liabilities & Provisions     12       Significant Accounting Policies & Notes on Accounts     22       The Schedules referred to above form an integral part of the Statement of Financial Position       As per our attached Report of even date       For A.N. Chatterjee & Co.     Chairper		500,574.5
EQUITY & LIABILITIES Shareholders' Equity     1     130,835,100.00       (a) Share Capital     1     130,835,100.00       (b) Reserves & Surphus     1     130,835,100.00       (c) Reserves & Surphus     2     311,294,725.91       Current Liabilities & Provisions     1     10,105,897.78       (a) Current Liabilities & Provisions     11     10,105,897.78       Total Shareholders' Equity     11     10,105,897.78       Current Liabilities & Provisions     11     10,105,897.78       Total Current Liabilities & Provisions     11     10,105,897.78       Total Current Liabilities & Provisions     11     10,105,897.78       Total Current Liabilities & Provisions     11     154,892.78       Significant Accounting Policies & Notes on Accounts     22       The Schedules referred to above form an integral part of the Statement of Financial Position     As per our attached Report of even date       For A.N. Chatterjee & Co.     Chairper	607,9	
Shareholders' Equity     1     130,835,100.00       (a) Share Capital     1     130,835,100.00       (b) Reserves & Surphus     2     311,794,725.91       Total Shareholders' Equity     442,629,825.91       Current Liabilities & Provisions     11     10,105,647,78       (a) Current Liabilities & Provisions     11     10,105,647,78       (b) Provisions     11     14,877,285.00       Total Current Liabilities & Provisions     12     144,877,285.00       Total Current Liabilities & Notes on Accounts     22     597,412,868,69       Significant Accounting Policies & Notes on Accounts     22     22       The Schedules referred to above form an integral part of the Statement of Financial Position     As per our attached Report of even date       For A.N. Chatterjee & Co.     Chairper		964,852.6
Shareholders' Equity     1     130,835,100.00       (a) Share Capital     1     130,835,100.00       (b) Reserves & Surphus     2     311,794,725.91       Total Shareholders' Equity     442,629,825.91       Current Liabilities & Provisions     11     10,105,647,78       (a) Current Liabilities & Provisions     11     10,105,647,78       (b) Provisions     11     14,877,285.00       Total Current Liabilities & Provisions     12     144,877,285.00       Total Current Liabilities & Notes on Accounts     22     597,412,868,69       Significant Accounting Policies & Notes on Accounts     22     22       The Schedules referred to above form an integral part of the Statement of Financial Position     As per our attached Report of even date       For A.N. Chatterjee & Co.     Chairper	C. Markense	
(b) Reserves & Surplus       2       311.794.725.91         Total Shareholders' Equity       442.629.825.91         Current Liabilities       11       10.105,667.78         (a) Current Liabilities       11       10.105,667.78         (b) Provisions       12       144.877.285.09         Total SHAREHOLDERS'S EQUITY & LIABILITIES       597.612,666.69         Significant Accounting Policies & Notes on Accounts       22         The Schedules referred to above form an integral part of the Statement of Financial Position       As per our attached Report of even date         For A.N. Chatterjee & Co.       Chatper		
Total Shareholders' Equity     442.629.825.91       Current Liabilities & Provisions     11       (a) Current Liabilities & Provisions     11       (b) Provisions     12       Total Current Liabilities & Provisions     11       Total Current Liabilities & Provisions     12       Significant Accounting Policies & Notes on Accounts     22       The Schedules referred to above form an integral part of the Statement of Financial Position       As per our attached Report of even date       For A.N. Chatterjee & Co.	130,67	\$35,100.0
Current Liabilities & Provisions       11       10.105,697 78         (a) Current Liabilities       11       10.105,697 78         (b) Provisions       12       144,877,285.00         TOTAL SHAREHOLDERS'S EQUITY & LIABILITIES       13       154,982,78         Significant Accounting Policies & Notes on Accounts       22         The Schedules referred to above form an integral part of the Statement of Financial Position       As per our attached Report of even date         For A.N. Chatterjee & Co.       Chatterjee & Co.       Chatterjee	407,42	423,330 5 256,430 5
(a) Current Liabilities       11       10,105,697,78         (b) Provisions       11       10,105,697,78         Total Current Liabilities & Provisions       12       144,877,285,00         TOTAL SHAREHOLDERS'S EQUITY & LIABILITIES       14       15,082,982,78         Significant Accounting Policies & Notes on Accounts       22         The Schedules referred to above form an integral part of the Statement of Financial Position       As per our attached Report of even date         For A.N. Chatterjee & Co.       Chairper		
(b) Provisions       12       144,877,285.00         Total Current Liabilities & Provisions       12       156,982,982.78         TOTAL SHAREHOLDERS'S EQUITY & LIABILITIES       12       156,982,982.78         Significant Accounting Policies & Notes on Accounts       22         The Schedules referred to above form an integral part of the Statement of Financial Position       As per our attached Report of even date         For A.N. Chatterjee & Co.       Chairper	1.3 1.000	
Total Current Liabilities & Provisions       156,082,582,78         TOTAL SHAREHOLDERS'S EQUITY & LIABILITIES       597,612,608,69         Significant Accounting Policies & Notes on Accounts       22         The Schedules referred to above form an integral part of the Statement of Financial Position       As per our attached Report of even date         For A.N. Chatterjee & Co.       Chairper	6.7.	727,314 1 979,108.0
TOTAL SHAREHOLDERS'S EQUITY & LIABILITIES       597.412,606.69         Significant Accounting Policies & Notes on Accounts       22         The Schedules referred to above form an integral part of the Statement of Financial Position       As per our attached Report of even date         For A.N. Chatterjee & Co.       Chairper		706,422.1
The Schedules referred to above form an integral part of the Statement of Financial Position As per our attached Report of even date For A.N. Chatterjee & Co. Chatterjee & Co.		964,852.6
Chartered Accountants Firm Registration No. 302143E (CA AN Charteree Membership No. 055985 Place: Thimpho	airperson, BDSCL Board and of Durectory BDSCL B	





Statement of Comprehensiv	ve Income for the year er	ided 31 December 2019	and the second second
Particulars	Note No.	2019 Nu. Ch.	2018 Nu. Ch.
INCOME	1 2 2 4 2 2 4 7 T 1 1 1		INU. CR.
Revenue	13	44,786,752.60	54,268,537,50
Srants Received	14	148,916,000.00	138,512,217.50
Other Income	15	75,732,260.96	74,491,227.21
fotal Income		269,435,013.56	267,271,982.21
EXPENDITURE	1 21 22		
Consumption of Materials	16	590,666.00	1,009,516.20
Operating Cost	10	31,871,619.70	37,205,497,81
imployees Cost	18	179,207,679 83	161,560,980.82
Administration Expenses & General Charges	19	14,045,161.57	14,872,578.40
cepairs & Maintenance	20	3,678,586.49	5,581,658.69
Appreciation and Amortisation	3	55,204,778.79	53,330,083.16
Fotal Expenses	-	284,598,494.38	273,560,315.08
rofit / (Loss) for the year	2 3 3 7	(15,163,480.82)	(6,288,332.87)
Add: Prior Period Adjustment(Net)		(254,565.60)	1,157,501.25
Profit/(Loss) before Tax		(15,418,046,42)	(5,130,831.62)
ess Provision for Taxation - Current Tax			
- Deferred Tax	The second		at an
rofit/(Loss) after Taxation		(5,280,900.50)	(807,996.91)
		(10,137,145.92)	(4,322,834.71)
Other Comprehensive Income	and the stand of the	The second second second	· · · · · · · · · · · · · · · · · · ·
schurial Gain and (Loss) on Post Employment Benefits	21	(65,713,966.00)	26,412,491.00
OTAL COMPREHENSIVE INCOME FOR THE YEAR	DE LESSIER	(75,851,111.92)	24.089.555.29
rolit/(Loss) brought forward		(27,625,054.96)	(51,714,711,25)
	The second second	CARLES STR. 11 SCARDER	

The Schedules referred to above form an integral part of the Statement of Financial Position

As per our attached Report of even date

As per our For A.N. Chatterjee & Co. Chartered Accountants Firm Registration No. 3021438 Unallingto (CA A.N. Chatterjee) Parmer Membership No. 055985

Place: Thimphu Dated: 29 January, 2020

BBSCL B BBSCL oard





#### BHUTAN BROADCASTING SERVICES CORPORATION LIMITED

#### STATEMENT OF CHANGES IN EQUITY FOR THE YEAR ENDED 31 DECEMBER, 2019

the second s	01 1000	ESTIDEN, 2015		
PARTICULARS	Equity Share Capital	Capital Reserve	Retained Earning	Total Equity
Balance at 31 December, 2017	130,835,100.00	459,854,545.94	(51,714,711.25)	538,974,934.69
Net profit for the Year 2018 Net Profit/(Loss) for the Year Transfer to Reserve Transfer to Capital Reserve		(24,806,160.48)	24,089,656.29	24,089,656,29 (24,806,160,48)
Balance at 31 December, 2018	130,835,100.00	435,048,385.40	(27,625,054.96)	538,258,430.50
Net Profit for the Year 2019 NetProfit/(Loss) for the year Transfer to Reserve Transfer to Capital Reserve		(19.777,492.67)	(75,851,111,92)	(75,851,111.92 (19,777,492.67
Balance at 31 December,2019	130,835,100.00	415,270,892.79	(103,476,166.85)	442,629,825.91

Significant Accounting Policies & Notes on Accounts

The Schedules referred to above form an integral part of the Balance Sheet

ER

As per our attached Report of even date

For A.N. Chatterjee & Co. Chartered Accountants Firm Registration No 302143E

Blattap (CAAN Chatterjee)

Partner Memberstup No. 055985

Place: Thimphu Dated: 29 January, 2020

22

3 Chairperson, BBSCI, Board

Board of Directors, BBSCI, Board

Chief Executive Officer





NOTE 1 : SHARE CAPITAL	1000 498 40	As at 31.12.2019		As at 31.12.2018
Authority	2000	Nu. Ch.		Nu. Ch.
Authorised		S. R. L.		
2,000,000 Equity shares of Nu 100 each		200,000,000 00		200,000,000
Issued, Subscribed and Paid -up		STREET, TH		
1.308,391 Equity shares of Nu 100 each fully paid fully paid up in cash		130,835,100.00	No. Con St.	130,835,100
	100	130,835,100.00		130,835,100
<ol> <li>Reconciliation of the number of Equity Shares outstanding At the beginning of the year</li> </ol>	-			
Shares allotted during the year	41	1,308,351	R. PARK	1,308.3
At the end of the year		1,308,351		1,308.3
b. Terms/Rights attached to Equity Shares The Company has only one class of ordinary shares ('Equity Shares') havin Shareholders') is entitled to one vote per share. In the event of liquidation, th Company attached double of an analysis.	a nar value o	Nu 100 and Ex	the healder of ordin	an chang floor
Company after distribution of all preferential amounts, in the proportion to th c. Shares held by Entities in the aggregate shares in the Company	eit sharcholding	çs.		
Shareholders	31.12		31.11 No. of shares	2.2018
Ministry of Finance, Royal Government of Bhutan	1,308,351	% age 100.00%	1,308,351	% age 100.0
Grant from RAPA Grant from UNESCO Grants From UNICEF Less: Transfer to Profit & Loss	(a)	2,497,887,45 1,271,500,00 746,247,07 483,341,998,98		1,271,500 766,865
Grant from UNESCO Grants From UNICEF	(b)	1,271,500,00 746,247,07 483,341,998,98 48,203,618,22 2,056,178,55 2,743,574,52 20,622,75 1,477,112,15 13,570,000,00 68,073,106,19		3.974,999 1,271,500 766,869 487,859,414 46,472,367 2,056,178 41,173 2,743,374 20,622 1,477,112 52,811,029
Grant from UNESCO Grants From UNICEF Less: Transfer to Profit & Loss Depreciation for the year (Normal) Depreciation for the year (COII) Depreciation-JICA Depreciation-JICA Depreciation-UNICEF Depreciation -RAPA		1,271,500,00 746,247,07 483,341,978,98 48,203,618,22 2,056,178,55 2,743,574,55 2,743,574,52 20,622,75 1,477,112,15 13,570,000,00		1,271,500 766,869 487,859,414 46,472,367 2,056,178 41,173 2,743,574 20,622 1,477,112

	Net Block as on Net Block as on	1		3,928,105.52 4,749,658 45			32,652,969.44 32,652,969.44		100	181				So SST 662.15 St MET ST 126 ST	4,234,376,80 4,409,521,54 1,441,945 01 1,24,152,64	269,647,773,74 292,750,165,24	4,1%,40%,04 273,474,181,7%,294,774,403,65 273,474,181,7%,294,774,403,65	0.00 771.877 25 0.00 171.25	Constanting of the local division of the loc	and a second sec	
	Gosing as on	10.0	102.474,700,9	9,389,772.05	00'653'96Z	2,951,981.02	0.00	16.023,572.71	547,937,49	80,847,812.00	10,712,853.79	72.503.045.49	77.737.995.1	222,268,335,15	45,020,020,020 44,020,000,000	1,046,534,672.94	21,417,545.83	10 BAR 400 BAR 1	1,000,255,628,956	The second secon	•
ATION	MIRON	Adjustments			41,999.00			505,790.00			•					007646/295	547,789.000		54,970.54		
DEPRACIATION	DEFRAC	Additions	2,380,669,990	841,552,093	5,229,082.94	311,516,86	377,874.93	2049,871,16	4,852.28 16A.364.84		1,682,582,22	NO.757 54	150,142,57	17,797,161.33	176,864,74	53.566,783.58	64, 544, MOC \$55		91100/0115		
	Owned as one	6107 10 10	36,834,943,65	8,548,219.12	45, 390, 449, 02	2,640,464,36	00 0 0 00 0 00 0 00 0 00 0 00 0 00 0 00 0	14,479,491,55	45,710.72	80,847,812.00	15.172,920,9	75,495,407,95	1,059,545,20	204,471,155.60	34.554, 309.62 373 AAA 644 64	1,015,715,875,876,1	19,552,295,425,95		15: 11: 720 286	la-	1
		Closing as on 31.12.2019	17 64 200 641	13,377,877,877,57	70,813,065,55	6.837,361,90	19.021,015,21	25,294,638.07	48,570,00	00 292,368,08	17,422,667,97	10.372.300.45	5,004,752.52	100-00-00-00-00-00-00-00-00-00-00-00-00-	39,265,351.16 214,445 (29,15	1,338,222,646,68	35,563,953 87	. 141 THE GRAVE	11.20.190.10.1	2	an an
Call OVY		Adjustments			42,000.00			00162'995		1 1 1 1 1 1 1 1 1 1 1 1 1 1 1 1 1 1 1			-			(0) 162'215	547,791,00	74,277,25	59.740.00		/m/
CENG	CROS	Additions			5746'Jak 48				5 014 Tan Ch			2,628,147.07		16.0010,000 S	1.1	17	30,304,141,142		20, 661,036,59	(P)	1 m
I	Considere se on	Opening as on 01.01_2019	19,033,499,47	12,317,877,871	65,508,267.07	6,065,361,90	14,430,274.91	23,800,409.07	48.570.00	80,848.242.00	76,421,854,81	57,544,160 M	5,004,752.52	115,983,286,18 94,310,944,55	34,263,831,16	1, 308, 466, 044,00	25,252,953,853,87	2112111	124,929,421		
INIMAIN	Rate	Z	2	6.5	15	5	15	15	15	15	15	15	9	15	1	cl I	97			5	
NOT A PROPRIY, PLANT & EQUIP	Particulars	Citematica -	Juditing Permanent Structure)	wilding(Sem). Permanent)	Imputer & Accessories	lectrical Intallation	orniture & Fixtures	Jonne Vehicle	diosonola Set	New TV Centre Equipment	Mice Equipment	Photography Equipment	Roads & Calvers	Studio Equipment	L'Anternission Equipment	N Equipment Sub-Total	Intangibie Assets Sub-Total	aptal Work-to-Progress	Presious Period	C	1 , 1 ~ ~









	100 000 000 000 000 000 000 000 000 000	
	As at 31.12.2019	As at
	Nu. Ch	31.12.2016 Nat. Ob.
NOTE & DEFERRED TAX ASSETS		
Deferred Tax Assets resulted from Temporary Didiorences	6.924,767.43	1,643,866
	6,924,767.41	1.643,860
NOTE 5 : OTHER NON-CURRENT ASSETS		
Bank Deposits (Maturing after 12 months)	380,000,000.01	140,000,000
Security Deposis	2.345.565.00	2,321,565
A LOWER D. LANDING MICH.	182,345,565.01	182,321,565
NOTE 6 : INVENTORIES Lawer of Cont or Net Realizable Value		
(As certified by the Management)		
Consumable Stores	536.067.18	808.574
	536,067,18	808.554
NOTE 7 : SUNDRY DEBTORS		
(Unsecured, considered good)		
Due for a period exceeding six months	4,427,887.50	14,071,537
Other Debts	8,555,458.14	5,354,465
	12,983,345.64	19,626.003
NOTE 8 : CASH AND CASH EQUIVALENTS		
Cash in Hand		30,515
Normal Revenue	139.00	3,999
Balagers with Banka	10,000,00	2.555
Normal A/c BOB	8.008,597.03	15,638,324
Revenue A/c Boll	54,484,026.07	26,839,310
BIOBLA/C	950.04	965
In Corporate Feed Deposit (Maturing within 12 months)	40,000,000 00	40.000.000
	102,503,712.14	84,512,913
NOTE 9: OTHER CURRENT ASSETS		il and in
Interest Accured on CFD	7,838,219.18 641,518.30	8.273,698
TD5 Receivable Security Deposit	041,518.50	61,490
Prepaid expenses & others	5,760.051.36	5,120,639
and the second se	14,239,789.04	14,561,476
NOTE 10 LOANS AND ADVANCES		
[Unsecured, considered good unless otherwise stated)		
Advance in Employees (Normal)	278,911.04	391.086
Advance to Employees( Revenue)	23,720.00	20,000
Imprest Advances (Normal)	2,013,454,65 209,590,24	2.624.670
Advance to Suppliers (Horisal) Advance to Others	1,729,704.50	2,156,931
Advance to contrast	4,255,380.89	5.191,647
NOTE 11 : CURRENT LIABILITIES		
Sundry Creditors for Exproses	7,424,919,39	4,566,473
Advance from Parties	1,100,615.93	223,947
Security Deposits	1,580,162.07	1,909,060
Other Current Liabilities	0.30	27,833
	10,105,697.78	1,727,314
NOTE 12: PROVISIONS	117 070 000 00	11/10-11/1
Provision for Gratuity	113,470,006.00	46,071,335
Provision for Earned Leave	1,249,545.00	16,405,573
	4,57%,388.00	100
Provision for Carriage Charges	4,579,026.00	Contraction of the
Provision for Carriage Charges Provision for Transfer Grant Provision for Travel Allowance		

Econd of Directors BESCL Boord

Champerson, Basco

Board





	As at 31.12.2019 Nu. Ch.	As at 31.32.2018 No. Ch.
NOTE 13 : REVENUE	767,926.50	4,426,280
Airing of Advertisement-Radio	34,662,943.00	43,788,813
Airing of Advertisement-TV Editing and Dubbing Charges	4.950.00	5,500
Production Programme	7,461,545.00	5,755,495
Hiring Charges-Equipment	103,200,00	220,750
Sale of BISS Programme	86,652.10	71,200
Sponsor of Programs	1,699,536.00 44,786,752.60	54.268.537
NOTE 14: GRANT RECEIVED	440,000,000,000	
Grants from RGOB (Revenue)	148,916,000.00	138,512,000
Grants from UNICEF( Revenue)	0.00	138.512,217
	148,910,000,00	136,512,217
NOTE 15 : OTHER INCOME	59,446,884.32	19,767,019
Interest on Corporate Excel deposit Dep. on Excel assets acquired from Capital Grant	54,501,106 19	52,811,029
Mise, Receipts	1,518,434.25	1,913,128
Profit on Sale of Asset	265,836.20	24,4#1,227
	75,782,260.96	79,933,667
NOTE 16 : CONSUMPTION OF MATERIALS Carriage Outward	All and a second	23,136
Carriage Inward	and a particular of the	11,626
Liveries	339,566.00	655,000
Stores and Spares	233,7102.00 1/90,668.00	319,753
NOTE 17 : OPERATING COST	Drait/Header Party	
Acquisition of Programmen-TV	20,000 00	1,585,500
Acquisition of Programmes-Radio	27,000.00	24,000
Remaneration to Performer	\$11,000.00	214,600 1,239,468
Travelling Expenses Foreign	1,243,243,75 4,750,107.00	10,149,750
Travelling Expenses Local Vehicle Running Expenses	1,172,879.44	1,704,924
Electricity Charges	4,417,665.92	4,423,181
Internet Charges	2,349,716.06	2,742,606
Remuneration to Professional & Consultants	85,000.00 4,047,210.49	3,866,086
AMC-Equiptment	13,247,797.04	11,213,380
Haring Charges- Equipments	31,871,619.70	37,305,497
NOTE 18 : EMPLOYEE COST		127,788,657
Salary & Benefits	129,800,038.02 412,300.00	451,385
Wages BUSCI. Contribution to PF	10,781,450.00	10,462,258
Granuty & Benefits	19,594,157.00	9,071,092
Leave Encashment	12,662,133.00	8,088,046
Leave Travel Conseision	5,750,835 46	5,628,003
Transfer Expenses	22,746.35	35,244
Overdine Payment Officiating Allowance	43,655.00	36,30
Constant one and	179,207,679.83	161,560,980

Ecord of Directors BBSCI, Board

Chairpadon, BBSCL Board





	The second se	- 14/2
	2019 Nu. Ch.	2015 No. Ch.
OTE 19 TADMINISTRATIVE EXPENSES AND		
GENERAL EXPENSES	1,358,225.00	
unit Fees	65,250.00	57,500
Audit Expenses	310,037.00	178,211
lank Charges	31,150.00	25,608
loard Meeting Expenses	371,531.00	245,173. 38,681.
ooks & Periodicals	287,290.00	.30,001.
SR expenses & Ads.	704,500.00	214,205
Nonation & Subscription	6,865.37	3,183.
oreign Exchange Loss uet Allowance	752,898.22	874,599
lifts & Complementary	15,804.00	53,700
Lonorarium & Award	267,080.00	
nsurance Charges	719,319.02	699,610
Make up Expenses	97,531.00	109,015
Miscelleneous Expenses	426,326.40	43,489 34,580
ABU & AIBD Expenses	1,626,737 35	1,271,448
Office Expenses	1,450,481.87 76,348.00	ALCONTRACTOR IN
Fines and Penality Postage, Telephone & Telegram	375,230.00	447,385
Printing & Stationary	412,141.71	607,454
Production Charges	31,230,00	3,219,168.
Parking Fee Expenses	50,000.00	20,400
Rates & Taxes	896,712.13	1.022.611.
loss on Sale of Assets	150 100 00	184,119
Rental Charges-Others	159,490.33 820,213.12	784,816.
Rental Charges-Building Rental Charges- Vehicle	4,000.00	868,968
Land Lease charges & Land Taxes	293,695.00	24,050.
RF Allowance	162,000.00	160.050
Sundry Balance Written Off		and the second
Sport Expenses		44,960. 43,400
Voice Over Charges	60,800.00 1,884,692.05	3,473,811
Training expenses	6,544.00	49,900
Transportation Charges Water and Severage Charges	72,344.00	71,908
	14,045,161.57	14,872,578
NOTE 20 : REPAIR & MAINTENANCE	A DESCRIPTION OF A DESC	COLOR DO TO TO TO TO TO TO
Repair & Maintenance		
Repair & Maintenance-Building	573,610.50	1,262,507
Repair & Maintenance-Electricals	508,968,00 989,483.00	964,873 1,367,233
Repair & Maintenance-Vehicle	482,977.50	218,051
Repair & Maintenance-Computers Repair & Maintenance-Equipment	962,585.02	1,577,815
Repair & Maintenance-Furniture & Fixtures	2,970.00	5,600
Repair & Maintenance-Others	157,998.47	185,577
	3,678,586.49	5,581,658
	20	
NOTE 21 : ACTUARIAL GAIN/LOSS	853,970.00	(8,116.364
Acturial Loss/Gain(E/L)	(1,249,545.00)	for the lost
Acturial Loss/Gain(Carriage charges) Acturial Loss/Gain(Gratulity)	(56,160,977.00)	36,528,855
Acturial Loss/Gain( Transfer Grant)	(4.578,388.00)	
Actural Loss/Gein(Travel Allowance)	(4,579,026.00)	
	(65,713,966.00)	26,412,491

Chairperson, BBSCL Bolind Board of Directors BBSCL Board





Cash Flow Statement for The Y	rear Ended 31 Dece	unber, 2019		
Paniculars	As at 31.12.2019		As at 31.12,2016	
	Nu. Ch.	Nu. Ch.	Nu. Ch.	Nu. Ch.
A. CASH FLOW FROM OPERATING ACTIVITIES Net Protit/(Loss) before Tas Adjustments for Depreciation Loss on Sale of Fored Assets Interest Income Operating Profit before Working Capital Changes	55,204,778.79 (19,446,884.32)	(75,851,111.92) 35,757,894.47 (40,093,217.45)	53,330,083 16 370,49 (19,267,019,42)	24.089.656.25
Adjustments for: (Increase)/Decrease in Non-Current Assets (Increase)/Decrease in Standry Debtors (Increase)/Decrease in Inventories (Increase)/Decrease in their Currents Assets (Increase)/Decrease in Loans and Advances Increase/(Decrease) in Current Labilities & Provisions	(5.304,900 50) 6,442,657 45 272,467 01 321,667 20 906,266 71 83,276,560 64		(807,996.91) (7,006.739.34) (110.978.38) (1.037.098.35) 16,180.391.15 (29,548.774.86)	
CASH GENERATED FROM OPERATIONS		87,944,738.51 47,851,521.06	Star Cont	(22,331,196,64 35,321,893.85
Less: Encume Tax paid NET CASH GENERATED FROM OPERATING ACTIVITIES		47,851,521.06		35,321,893.83
B. CASH FLOW FROM INVESTING ACTIVITIES Addition of Fixed Assets including CWIP Sale of Fixed Assets	(29,795,952.63) 265,838.20		(38,461,038.59) 2,398.97	
NET CASH USED IN INVESTING ACTIVITIES	The second	(29,530,114.43)		(38,458,639.63
C. CASH FLOW FROM FINANCING ACTIVITIES Increase/(Decrease) in Capital Grant Interest Income NET CASH USED IN FINANCING ACTIVITIES		(19,777,492.67) 19,445,884.32 (330,608.35)		(24,806,160,4/ 19,767,019.4 (5,039,141.0
NET INCREASE/DECREASE IN CASH AND CASH EQUIVALENTS		17,990,798,28		(8.175,886.8
CASH AND CASH FOURVALENTS - AT THE BEGNING OF THE YEAR CASH AND CASH FOURVALENTS - AT THE END OF THE YEAR		84,512,913,86 102,503,712,14		92,688,800.7 84,512,913.8
Significant Accounting Policies & Notes on Accounts	22		1	
The Schedules referred to above form an integral part of the Statement of Finan	icial Position		1	~
As per our attached Report of even date			15 22	
For A N Chatterjee & Co. Chartered Accountants Furn Registration No. 3021431 (CA AIN Chatteriee) Partner Membership No. 055985			Duitsperson, BBSCL	-
Place Thimpbu			pla	1